



## **SPECIFICATIONS**

MODEL	POWER	BORE	STROKE	ADVANCE	RAM SPEED PRESS	RETURN	CAPACITY (TONS)				
RTP-250	10 HP 3 phase	12"	20"	22 IPM	4 IPM	27 IPM	250	10,000	80"	100"	111"

Standard voltages available - please specify when ordering.

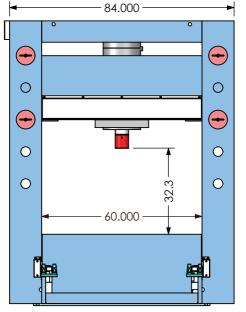
#### ROLL-IN TABLE PRESS 250 Ton

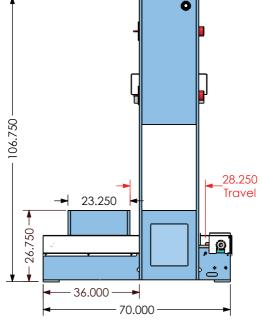
#### **STANDARD FEATURES**

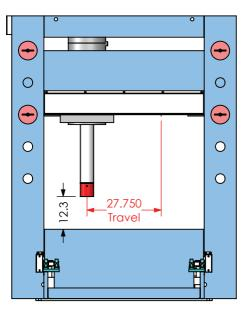
- **Powered movable table** for ease of loading & positioning workpiece under cylinder.
- Powered movable workhead for off-center work allows operator to position the cylinder from left to right with the touch of a lever.
- V Hydraulic power-lift for vertical displacement of head assembly.
- Cylinder activation is fingertip controlled, the more the hand lever is engaged the more the ram movement is accelerated. This allows the operator to control the proper speed for the task.
- $\sqrt{Pressure regulator}$  to limit the ram pressure.

### **AVAILABLE OPTIONS**

- VB-250 V BLOCKS matched pair.
- **FSG-250** Front safety guard for operator protection.
- **SSE-250** Stop / Start c/w emergency stop button, wired direct to motor.
- PP-250 Pressing Plate





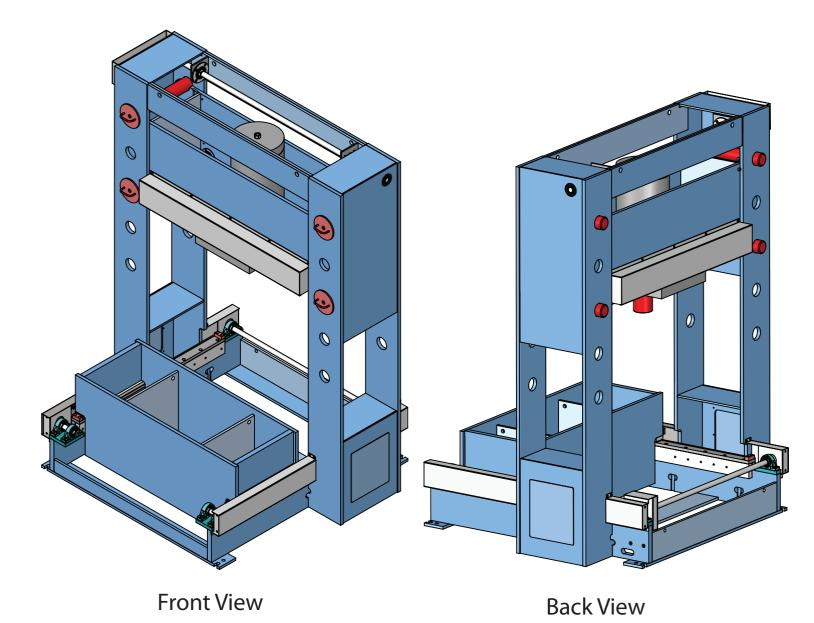


Custom designs available We Build Them your Way!





# **RTP - 250** ROLL-IN TABLE PRESS 250 TON



**REVISED OCTOBER 2020**